Panda Workbook 熊猫练习册






Beyond the Panda 熊猫后续



Look at the animals on pages 2 and 3 of the Panda Folder.

Count the number of each animal.

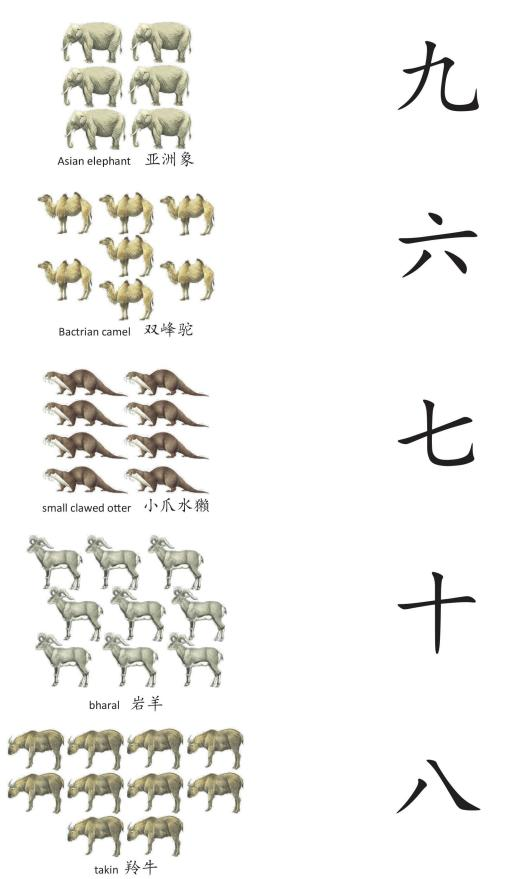
Draw arrows from the pictures of the animals to the correct number which is written in Chinese characters.



Look at the animals on pages 2 and 3 of the Panda Folder.

Count the number of each animal.

Draw arrows from the pictures of the animals to the correct number which is written in Chinese characters.



Look at the pictures on page 4 of the Panda Folder.

Name the colours.

Draw arrows from the pictures to the correct colours which are written in Chinese characters.



Chinese flag 中国国旗



giant panda 大熊猫



hóng sè 红色

huáng sè 黄色




sè hēi



Look at the pictures on page 5 of the Panda Folder.

Name the colours.

Draw arrows from the pictures to the correct colours which are written in Chinese characters.



Play the habitat game on pages 6 and 7 to find out if the two pandas can meet and have a baby.

Next, look at the pictures on pages 8 and 9 of the Panda Folder. Name the animals. Draw arrows from the pictures to the correct names of the animals.



Look at the giant panda on pages 10 and 11.

Colour in the giant panda below and then match the characters to the correct words.



pinyin	word	main character	
ěrduo	耳朵	耳	nose
yǎnjing	眼睛	目	hand
bízi	鼻子	鼻	mouth
zuĭba	嘴巴		ear
shǒu	手	手	еуе



beyondthepanda.org.uk

partnered with













